# C-1000 Gigabit Media Converters

perle.com/products/gigabit-media-converter-module.shtml

#### **Ethernet to Fiber Converter**



- 1000Base-T to 1000Base-X Fiber Media Converters
- Extend network distances up to 160km
- Advanced Features: Link Pass-Through, Far-End Fault, Auto-MDIX
- · High density applications with Perle Media Converter Chassis

Installed in a high density Perle Media Converter Chassis, Perle's line of feature rich Gigabit Media Converter Modules transparently connect copper to fiber. Our Gigabit Ethernet to Fiber Converters provide an economical path to extend the distance of an existing network, the life of non-fiber based equipment, or the distance between two devices.

Network Administrators can "see-everything" with Perle's advanced features such as Auto-Negotiation, Auto-MDIX, Link Pass-Through, Fiber Fault Alert, and Loopback. This allows for more efficient troubleshooting and less on-site maintenance. These cost and time saving features, along with a lifetime warranty and free worldwide technical support, make Perle's gigabit ethernet converter modules the smart choice for IT professionals.

## Gigabit Media Converter Features

Auto-Negotiation (802.3ab)

The media converter supports auto negotiation. The 1000Base-X fiber interface negotiates according to 802.3 clause 37. The 1000Base-T negotiates according to 802.3 clause 28 and 40. The 1000Base-X will link up with its partner after the highest common denominator (HCD) is reached and the copper has linked up with its partner. The 1000Base-X will continue to cycle through negotiation transmitting a remote fault of offline (provided this is enabled through the switch setting) until the copper is linked up and the HCDs match.

The media converter supports auto-negotiation of full duplex, half duplex, remote fault, full duplex pause, asymmetric pause and Auto MDI-X.

Auto-MDIX with Skew Correction

Auto-MDIX (automatic medium-dependant interface crossover) detects the signaling on the 1000Base-T interface to determine the type of cable connected (straight-through or crossover) and automatically configures the connection when enabled. The media converter can also correct for wires swapped within a pair.

The media converter will adjust for up to 64ns of delay skew between the 1000Base-T pairs.

Smart Link Pass-Through

When the Link Mode switch is placed into Smart Link Pass-Through mode, the 1000Base-T port will reflect the state of the 1000Base-X media converter port. This feature can be used whether fiber auto-negotiation is enabled or disabled.

Fiber Fault Alert

With Fiber Fault Alert the state of the 1000Base-X receiver is passed to the 1000Base-X transmitter. This provides fault notification to the partner device attached to the 1000Base-X interface of the media converter. If the 1000Base-X transmitter is off as a result of this fault it will be turned on periodically to allow the condition to clear should the partner device on the 1000Base-X be using a similar technique. This eliminates the possibility of lockouts that occur with some media converters. Applies only when fiber auto-negotiation is disabled.

Pause (IEEE 802.3x)	Pause signaling is an IEEE feature that temporarily suspends data transmission between two devices in the event that one of the devices becomes overwhelmed. The media converter supports pause negotiation on the 1000Base-T fiber connection and 1000Base-X fiber connection.
Duplex	Full and half duplex operation supported.
Jumbo Packets	Transparent to jumbo packets up to 10KB.
VLAN	Transparent to VLAN tagged packets.
Remote Loopback	Capable of performing a loopback on the 1000Base-X fiber interface.

#### **Indicators**

Power / TST	This green LED is turned on when power is applied to the media converter. Otherwise it is off. The LED will blink when in Loopback test mode.
Fiber link on / Receive activity (LKF)	This green LED is operational only when power is applied. The LED is on when the 1000Base-X link is on and flashes with a 50% duty cycle when data is received. The LED will slow blink when the 1000Base-X interface has been taken down as a result of a fault on the 1000Base-T interface.
Copper link on / Receive activity (LKC)	This green LED is operational only when power is applied. The LED i on when the 1000Base-T link is on and flashes with a 50% duty cycle when data is received. The LED will slow blink when the 1000Base-T interface has been taken down as a result of a fault on the 1000Base-T interface.

#### Switches: On-Board

## Auto-Negotiation

Enabled (Default - Up) - In this mode the 1000Base-X and the 1000Base-T will negotiate to the HCD of the two link partners. The 1000Base-X will link up after the negotiation is completed and the 1000Base-T has linked up.

 $\it Disabled$  - The 1000Base-X will not use auto negotiation. The 1000Base-T will negotiate to the HCD of the Switch settings and the link partner.

## Link Mode

Link Mode provides a transparency to the state of the copper link allowing for simplified trouble shooting from the devices connected to the media converter.

## Normal (Default - Up)

With Fiber Auto Negotiation enabled when the 1000Base-T link goes down the 1000Base-X link is brought down. The 1000Base-X link will advertise Remote Fault (Link Fault).

With Fiber Auto Negotiation disabled the state of the 1000Base-T link has no effect on the 1000Base-X link.

## Smart Link Pass Through (Down)

With Fiber Auto Negotiation enabled the behavior is as follows. When the 1000Base-T link goes down the 1000Base-X link is brought down. The 1000Base-X link will advertise Remote Fault (Link Fault). When Remote Fault (Link Fault) is received on the 1000Base-X interface the 1000Base-T transmitter will be turned off. When the 1000Base-T receiver is off the 1000Base-X transmitter will be turned off. When the 1000Base-X receiver goes off the 1000Base-T transmitter will be turned off.

With Fiber Auto-Negotiation disabled the behavior is as follows. When the 1000Base-T receiver is off the 1000Base-X transmitter will be turned off. When the 1000Base-X receiver goes off the 1000Base-T transmitter will be turned off.

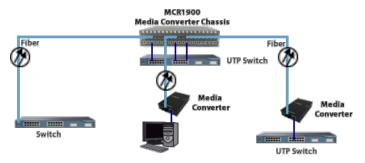
Pause	When Fiber Auto Negotiation is disabled Pause should only be enabled when all devices connected to the media converter support pause.									
	Enabled(Default) - The Media converter will advertise Pause capable, Asymmetric pause not needed during Auto-Negotiation.									
	Disabled - The Media converter will advertise that it does not have Pause capability during Auto- Negotiation.									
Fiber Fault Alert	The Fiber Fault Alert switch has meaning when Auto-Negotiation is disabled									
Alert	Enabled (Default - Up) When the 1000Base-X receiver is off the 1000Base-X transmitter is turned off. Periodically the 1000Base-X receiver will be turned on for a short period to allow the condition to clear if the 1000Base-X link partner is using a similar feature.									
	Disabled (Down)									
Duplex	Full (Default-Up) - The media converter will advertise Full Duplex Capable, Half Duplex Capable.									
	AUTO (Down) -The Media converter will advertise Full Duplex Not Capable, Half Duplex Capable.									
Remote Loopback	The media converter can perform a loopback on the 1000Base-X fiber interface.									
LOOPBOOK	Disabled (Default - Up)  Enabled - The 1000Base-X receiver is looped to the 1000Base-X transmitter. The 1000Base-T transmitter is taken off the interface.									
	Connectors									
1000Base-T	RJ45 connector, 4 pair CAT 5 UTP cable or cable									
Magnetic Isolation	1.5kv									
	Packet Transmission Characteristics									
Bit Error Rate (BER)	<10 <sup>-12</sup>									
	Environmental Specifications									
Operating Temperature	0° C to 50° C (32° F to 122° F)									
Storage Temperature	minimum range of -25° C to 70° C (-13° F to 158° F)									
Operating Humidity	5% to 90% non-condensing									
Storage Humidity	5% to 95% non-condensing									
Operating Altitude	Up to 3,048 meters (10,000 feet)									
rititado										

Maximum Power Consumption ( Watts )	3.0
MTBF (Hours)*	609,000
	Mechanical - Hot Swapping Card
Edge Connecter	32 pin DIN 41612 / IEC 60603-2 Type B/2 Male. Fist make, last break for ground and power
Card insertion and removal	Captive thumb screws enable fast insertion and removal. Can be further tighten with a screwdriver.
	Product Weight
Weight	0.15 kg, 0.33 lbs
	Packaging
Shipping Weight	0.33 kg, .73 lbs
Shipping Dimensons	203 x 38 x 152 mm, 8 x 1.5 x 6 inches
	Regulatory Approvals
Emissions	FCC Part 15 Class A, EN55022 Class A
	CISPR 22 Class A
	EN61000-3-2
Immunity	EN55024
Electrical	UL 60950-1
Safety	EN60950
	CE
Laser Safety	EN 60825-1:2007
	Fiber optic transmitters on this device meet Class 1 Laser safety requirements per IEC-60825 FDA/CDRH standards and comply with 21CFR1040.10 and 21CFR1040.11.
Environmental	Reach, RoHS and WEEE Compliant
Other	ECCN: 5A991
	HTSUS Number: 8517.62.0050

<sup>\*</sup>Calculation model based on MIL-HDBK-217-FN2 @ 30 °C

High Density Fiber Distribution from UTP Switch Equipment at Corporate Headquarters


In this enterprise campus application, up to 19 Perle C-1000 Gigabit to Fiber Media Converters are installed in the MCR1900 Media Converter Chassis. A remote fiber enabled Ethernet switch is connected directly to the central MCR1900 Chassis. A standalone S-1000 Media Converter converts the fiber to Ethernet in a fiber-to-desktop application. Another S-1000 Fiber Media Converter is connected to a remote office Ethernet switch. In all cases, multimode or single-mode fiber can be used. Fiber links can be extended up to 120km using single-mode fiber.



# **Extend between two TP Gigabit Switches**

#### Extend the network distance between two twisted pair Gigabit Switches


Two Gigabit Ethernet Media Converters can extend the distance between 1000Base-T Switches across a fiber link up to 120km in length.



## **Switch to Gigabit Server**

## Extend the network distance between a Gigabit Switche and a Gigabit File Server


Two Gigabit Ethernet Media Converters can extend the distance between a 1000Base-T Switch and a Gigabit File Server across a fiber link up to 120km in length.



Gigabit Mode-Conditioning Adapters - More Distance

## Extend Gigabit to 550m over 62.5 micron Multimode Fiber


Gigabit across 62.5 micron MMF cable is normally limited to 275 meters. By adding mode-conditioning adapters and 1000baseLX media converters you can extend the distance up to 550 meters on MMF cable plant.



Gigabit Mode-Conditioning Adapters – 1000Base-LX

## Installing Gigabit 1000Base-LX routers and switches into existing multimode cable plants

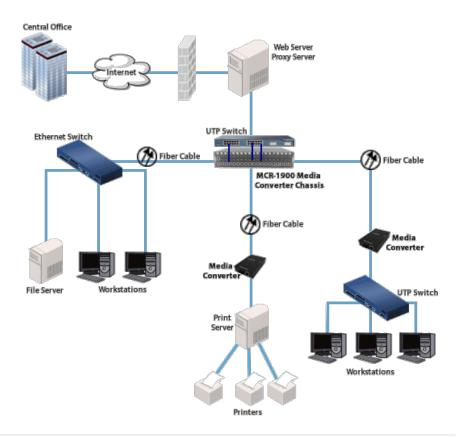
Using mode-conditioning adapters and a 1000Base-LX media converter, connect a copper based Gigabit Switch with a remote 1000base-LX switch/router over existing multimode cable plant.



**Enterprise Infrastructure** 

#### **Enterprise Infrastructure using Fiber Optics**

Create a fiber infrastructure for your enterprise network without any wholesale replacement of existing copper-based equipment.




Single Mode / Single Fiber

## Connect copper ports over a single fiber strand ( also referred to as "Bi-Directional" BiDi )

When Single Strand fiber is used, a pair of Single Fiber Media Converters is needed for the copper to fiber conversion. Perle Single Fiber Media Converters are also referred to as "Up/Down" models. For example the C-1000-S1SC10**U** ("Up") and C-1000-S1SC10**D** ("Down"), shown below, must be used in pairs. An "**U**p" must be matched with a "**D**own" peer to deal with transmit and receive frequencies separately.

## C-1000-S1SC10UC-1000-S1SC10D



The majority of installations for single mode fiber media converters are of the "dual connector" or "dual fiber" type where one fiber connection is used for transmit, the other for receive. These are physically "crossed" to match up the Transmit/Receive links.

However, to reduce costs, or where there are limits on available fiber, WDM technology may be utilized. WDM uses separate transmit and receive frequencies to communicate on a single fiber strand. WDM technology relies on the fact that optical fibers can carry many wavelengths of light simultaneously without interaction between each wavelength. Thus, a single fiber can carry many separate wavelength signals or channels simultaneously.

So remember, if Single Strand fiber is used, you will need an " **Up**" Media Converter on one side and a " **Down**" Media Converter on the other for copper to fiber conversion.

Perle offers a wide variety of Single Fiber (" Up/Down") Media Converters to connect 10BaseT, Fast Ethernet and Gigabit to single fiber. Whether you need Managed or Unmanaged, Standalone or Modular Chassis Based, 20km or 120km, Perle has the right model to meet your fiber conversion requirement.

							Transmit (dBm)		Receive (dBm)		Power	t Wavelength		Core	Modal Bandwidth	Operating
Model	Connector	Туре	Min	Max	Min	Max	Budget (dBm)	Wavelength (nm)	Fiber Type	Size (um)	Bandwidth (MHz* Km)	Operating Distance				
C-1000- M2SC05	Dual SC	1000Base- SX	-9.5	-4.0	- 17.0	-3.0	7.5	850	MMF	62.5	160	220 m (722 ft)				
										62.5	200	275 m (902 ft)				
										50	400	500 m (1,640 ft)				
										50	500	550 m (1,804 ft)				
										50	2000	1000 m (3281 ft)				
C-1000- M2LC05	Dual LC	1000Base- SX	-9.5	-4.0	- 17.0	-3.0	7.5	850	MMF	62.5	160	220 m (722 ft)				
										62.5	200	275 m (902 ft)				
										50	400	500 m (1,640 ft)				
										50	500	550 m (1,804 ft)				
										50	2000	1000 m (3281 ft)				
C-1000- M2ST05	Dual ST	1000Base- SX	-9.5	-4.0	- 17.0	-3.0	7.5	850	MMF	62.5	160	220 m (722 ft)				
										62.5	200	275 m (902 ft)				
										50	400	500 m (1,640 ft)				
										50	500	550 m (1,804 ft)				
										50	2000	1000 m (3281 ft)				
C-1000- M2SC2	Dual SC	1000Base- LX	-6.0	0.0	- 17.0	-0.0	11	1310	MMF	62.5	160	2 km (1.2 mi)				
										50	500	1000m (3280ft)				
C-1000- M2ST2	Dual ST	Dual ST	1000Base- LX	-6.0	0.0	- 17.0	-0.0	11	1310	MMF	62.5	160	2 km (1.2 mi)			
										50	500	1000m (3280ft)				
C-1000- M2LC2	Dual LC	1000Base- LX	-9.0	-1.0	- 19.0	-1.0	10	1310	MMF	62.5	160	2 km (1.2 mi)				

										50	500	1000m (3280ft)
C-1000- S2SC10	Dual SC	1000Base- LX/LH	-9.5	-3.0	- 20.0	-3.0	10.5	1310	MMF*	62.5	500	550 m (1,804 ft)
										50	400	550 m (1,804 ft)
										50	500	550 m (1,804 ft)
									SMF	**	-	10 km (6.2 mi)
C-1000- S2LC10	Dual LC	1000Base- LX/LH	-9.5	-3.0	- 20.0	-3.0	10.5	1310	MMF*	62.5	500	550 m (1,804 ft)
										50	400	550 m (1,804 ft)
										50	500	550 m (1,804 ft)
									SMF	**	-	10 km (6.2 mi)
C-1000- S2ST10	Dual ST	ST 1000Base- LX/LH	-9.5	-3.0	- 20.0	-3.0	10.5	1310	MMF*	62.5	500	550 m (1,804 ft)
										50	400	550 m (1,804 ft)
										50	500	550 m (1,804 ft)
									SMF	**	-	10 km (6.2 mi)
C-1000- S2SC40	Dual SC	1000Base- EX	-2.0	2.0	23.0	-3.0	21.0	1310	SMF	**	-	40 km (25 mi)
C-1000- S2LC40	Dual LC	1000Base- EX	-3.0	2.0	23.0	-3.0	20.0	1310	SMF	**	-	40 km (25 mi)
C-1000- S2ST40	Dual ST	1000Base- EX	-2.0	2.0	23.0	-3.0	21.0	1310	SMF	**	-	40 km (25 mi)
C-1000- S2SC70	Dual SC	1000Base- ZX	-2.0	5.0	- 23.0	-3.0	21.0	1550	SMF	-	-	70 km (43 mi)
C-1000- S2LC70	Dual LC	1000Base- ZX	0.0	5.0	- 23.0	-3.0	23.0	1550	SMF	-	-	70 km (43 mi)
C-1000- S2ST70	Dual ST	1000Base- ZX	-2.0	5.0	23.0	-3.0	21.0	1550	SMF	-	-	70 km (43 mi)
C-1000- S2SC120	Dual SC	1000Base- ZX	0.0	5.0	- 32.0	-9.0	32	1550	SMF	-	-	120 km (75 mi)
C-1000- S2LC120	Dual LC	1000Base- ZX	0.0	5.0	- 32.0	-9.0	32	1550	SMF	-	-	120 km (75 mi)
C-1000- S2ST120	Dual ST	1000Base- ZX	0.0	5.0	32.0	-9.0	32	1550	SMF	-	-	120 km (75 mi)

C-1000- S2SC160	Dual SC	1000Base- ZX	2.0	5.0	- 34.0	-9.0	36	1550	SMF	-	-	160 km (100 mi)
C-1000- S2LC160	Dual LC	1000Base- ZX	2.0	5.0	- 34.0	-9.0	36	1550	SMF	-	-	160 km (100 mi)
C-1000- S2ST160	Dual ST	1000Base- ZX	2.0	5.0	- 34.0	-9.0	36	1550	SMF	-	-	160 km (100 mi)

Single Fiber Models ( Recommended use in pairs )

				Transmit (dBm)		Receive (dBm)		Power	Waya langth	<b>Eibo</b> r	Core Size	Modal Bandwidth	Operating
Model	Connector	Туре	Min	Max	Min	Max	Budget (dBm)	Wavelength (nm)	Fiber Type	(um)	(MHz* Km)	Distance	
C-1000- M1SC05U	Single SC	1000Base- BX-U	- 10.0	-4.0	- 17.0	-3.0	7.0	1310 / 1550	MMF	62.5	500	500 m (1,640 ft)	
										50	500	500 m (1,640 ft)	
C-1000- M1SC05D	Single SC	1000Base- BX-D	- 10.0	-4.0	- 17.0	-3.0	7.0	1550 / 1310	MMF	62.5	500	500 m (1,640 ft)	
										50	500	500 m (1,640 ft)	
C-1000- S1SC10U	Single SC	1000Base- BX-U	-9.0	-3.0	- 20.0	-3.0	11.0	1310 / 1490	SMF	**	-	10 km (6.2 mi)	
C-1000- S1SC10D	Single SC	1000Base- BX-D	-9.0	-3.0	20.0	-3.0	11.0	1490 / 1310	SMF	**	-	10 km (6.2 mi)	
C-1000- S1SC20U	Single SC	1000Base- BX-U	-8.0	-3.0	- 22.0	-3.0	14.0	1310 / 1490	SMF	**	-	20 km (12.4 mi)	
C-1000- S1SC20D	Single SC	1000Base- BX-D	-8.0	-3.0	- 220	-3.0	14.0	1490 / 1310	SMF	**	-	20 km (12.4 mi)	
C-1000- S1SC40U	Single SC	1000Base- BX-U	-3.0	2.0	23.0	-3.0	20.0	1310 / 1490	SMF	**	-	40 km (25 mi)	
C-1000- S1SC40D	Single SC	1000Base- BX-D	-3.0	2.0	23.0	-3.0	20.0	1490 / 1310	SMF	**	-	40 km (25 mi)	
C-1000- S1SC80U	Single SC	1000Base- BX-U	-2.0	3.0	- 26.0	-3.0	24.0	1510 / 1590	SMF	-	-	80 km (50 mi)	
C-1000- S1SC80D	Single SC	1000Base- BX-D	-2.0	3.0	- 26.0	-3.0	24.0	1590 / 1510	SMF	-	-	80 km (50 mi)	
C-1000- S1SC120U	Single SC	1000Base- BX-U	-3.0	2.0	- 34.0	-9.0	31	1510 / 1590	SMF	-	-	120 km (75 mi)	
C-1000- S1SC120D	Single SC	1000Base- BX-D	-3.0	2.0	- 34.0	-9.0	31	1590 / 1510	SMF	-	-	120 km (75 mi)	

The minimum fiber cable distance for all converters listed is 2 meters.

<sup>\*</sup>A mode-conditioning adapter as specified by the IEEE standard, is required regardless of the span length. Note how the mode conditioning adapter for 62.5-um fibers has a different specification from the mode-conditioning adapter for 50-um fibers.

<sup>\*\*</sup>ITU-T G.652 SMF as specified by the IEEE 802.3z standard.

## **Media Converter Accessories**

MCA1000-62SC Mode Conditioning Adapter - Gigabit. IEEE 802.3z-compliant, consisting of a single-mode fiber permanently coupled off-center to a 62.5-micron multimode optical fiber with duplex SC connectors at both ends.