SMI-100 Fast Ethernet Media Converters

erle.com/products/fast-ethernet-managed-media-converters.shtml

Standalone, Managed



- 100Base-TX to 100Base-FX Fiber Media Converters
- Extend network distances up to 120km
- SC, LC and ST Media Converters
- Advanced Features: Link Pass-Through, Far-End Fault, Auto-MDIX
- Manage via SNMP, CLI Telnet/SSH, Internet Browser, or PerleVIEW Centralized Management Package

Perle's advanced line of **Managed Fast Ethernet Media Converters**, transparently connects UTP ethernet copper to multimode or single mode fiber. While providing an economical means of extending your existing copper based network connection, these media converters are SNMP manageable to enable complete control and status viewing of your fiber links.

Perle Fast Ethernet Managed Media Converters come standard with extensive cost and time saving features. In addition, a lifetime warranty and free worldwide technical support make Perle's Managed Fast Ethernet Converters the smart choice for IT professionals.

SMI-100 Managed Fast Ethernet Media Converter Features

Configuration Mode selection	Select whether to use the on-board DIP switches or the management software for mode selection
Auto / MDIX	Auto-MDIX (automatic medium-dependant interface crossover) detects the signaling on the 100Base-TX interface to determine the type of cable connected (straight-through or crossover) and automatically configures the connection when enabled. With Auto-MDIX enabled, either a straight-through or crossover type cable can be used to connect the media converter to the device on the other end of the cable. Can manually set Auto or MDIX on the copper port via on-board strap or via the management software
Converter	
Information	User configurable converter name
	User configurable fiber port name
	User configurable copper port name
	Hardware revision number
	Firmware version number
DIP switch settings	View hardware DIP switch settings
Port Control	Enable or disable individual fiber or copper port on the converter

11/14/2016

Copper	Port
Status	

- Port Enabled (Yes/No)
- Link Status (Up/Down)
- Auto Negotiation Settings (Disabled, Complete or In Progress)
- Resolved as crossover MDI or MDIX type

Fiber Port Status

- Port Enabled (Yes/No)
- Connector type (SC, LC, ST)
- Link Status (Up/Down)
- Far End Fault (OK, Failed)
- Fiber Loopback mode (On/Off)

Control

- Reset
- Reset to factory default
- Phy specific commands such write/read config, read dip switches
- Update firmware
- Fiber Loopback mode. (On/Off)
- Upload/download configuration

Auto- Negotiation (802.3u)	The media converter supports auto negotiation on the fast ethernet 100Base-TX interface.
Link Pass- Through	With Link Pass-Through the state of the 100Base-TX receiver is passed to the 100Base-FX transmitter to make the media converter appear transparent to the end devices that are connected. In addition if Far- End Fault is enabled the media converter can turn off the 100Base-TX transmitter when a FAR-End Fault is received.
	Using Link Pass-Through with Far-End Fault minimizes data loss when a fault occurs. Should a fault occur, the end devices have the indication of a failure available to them making trouble shooting easier.
Far-End Fault (FEF)	The media converter implements the 802.3 standard for Far-End Fault for the indication and detection of remote fault conditions on the 100Base-FX fiber connection. With Far-End Fault enabled the media converter transmits the Far-End Fault Indication over the 100Base-FX fiber connection whenever a receive failure is detected on the 100Base-FX fiber connection. The media converter continuously monitors the100Base-FX fiber connection for a valid signal.
	The action the media converter takes on receiving a Far-End Fault Indication is dependent on the Link Pass Through switch setting.
Pause (IEEE 802.3 <i>x</i> y)	Pause signaling is an IEEE feature that temporarily suspends data transmission between two devices in the event that one of the devices becomes overwhelmed. The fast ethernet media converter supports pause negotiation on the 100Base-TX copper connection.
VLAN	The media converter is transparent to VLAN tagged packets.

SMI-100 Advanced Management Features

Enterprise and carrier-grade security is available through the support of strong authentication systems such as TACACS+, RADIUS and LDAP. Secure in-band access is assured via SNMPv3, SSH CLI and secure HTTPS Internet browser.

SNMP

- Full read/write capabilities via central SNMP servers and PerleVIEW
- Send SNMP traps (up to 4 servers)
- SNMPv3, V2C and V1
- SNMPv3 encryption and authentication for both management and trap support
- RFC1213 MIB II
- Proprietary MIB provided

Telnet / SSH CLI access	In-band command line access via Telnet or SSH application					
Internet Browser access						
	 Fast and intuitive graphical web interface for use with common internet browsers such Internet Explorer, Mozilla Firefox and Safari 					
	HTTP or secure HTTPS					
	PerleVIEW Centralized Management Package					
Console port CLI access	Out-of-band command line access via Cisco compatible RJ45 serial console port using common "rolled" CAT5 cable. Console port can be enabled (default) or disabled					
Concurrent management sessions	Run multiple management sessions simultaneously for multiple users					
Inactivity timeout	Protect secure management sessions by setting an inactivity timeout value					
Alert event reporting	Alert level events are stored in the local event log and sent as:					
	SNMP traps to up to 4 servers					
	SYSLOG messages to a SYSLOG server					
	Email to user defined email address					
Advanced IP feature set						
	IPV4 and IPV6 address support					
	• DHCP					
	• DNS					
	Dynamic DNS					
	• NTP					
	• TFTP					
	• Telnet					
	SSH V2 and V1					
	HTTP					
	HTTPS					

Advanced Management User						
Authentication with primary and	• TACACS+					
secondary server support	RADIUS					
	• LDAP					
	Active Directory via LDAP					
	RSA Secure ID-agent or via RADIUS authentification					
	Kerberos					
	• NIS					
Advanced Management User						
Authorization and Accounting	• TACACS+					
	RADIUS					
Encryption						
	 AES (256/192/128), 3DES, DES, Blowfish, CAST128, ARCFOUR(RC4), ARCTWO(RC2) 					
	 Hashing Algorithms: MD5, SHA-1, RIPEMD160, SHA1-96, and MD5-96 					
	 Key exchange: RSA, EDH-RSA, EDH-DSS, ADH 					
	X 509 Certificate verification: RSA, DSA					
Access Control List	An access control list can be created which can filter out only those workstations that are authorized to access the management resources. Filter on IP and/or Ethernet MAC addresses					
Network Services Filter	Enable only those network services on the management module that are allowed on your network (Telnet, SSH, HTTP, HTTPS, SNMP)					
Firmware download	Update the latest level firmware for management and media converter modules via TFTP or PerleVIEW					

Media Converter Module Indicators

Power / TST	This green LED is turned on when power is applied to the media converter. Otherwise it is off. The LED will blink when in Loopback test mode.
Fiber link on / Receive activity (LKF)	This green LED is operational only when power is applied. The LED is on when the 100Base-FX link is on and flashes with a 50% duty cycle when data is received.
Copper link on / Receive activity (LKC)	This green LED is operational only when power is applied. The LED is on when the 100Base-TX link is on and flashes with a 50% duty cycle when data is received.

Management Module Indicators / reset

11/14/2016 Power	Fast Ethernet Media Converter Managed Media Converter Perle Blinking green during startup cycle Steady green: module has power and is ready
	Red : error
ALM	Red alarm indicator activated when an alert event occurs
LKC	Green indicator indicating an active Ethernet link. Blinking indicates RX and TX of data
100/1000	Green - 1000 Mbps link Yellow - 100 Mbps link
	Off - 10 Mbps or no Link
Reset button	Recessed pinhole button resets module
	Connectors
100Base-TX	RJ45 connector, 2 pair CAT 5, EIA/TIA 568A/B or better cable Magnetic Isolation - 1.5kv
Fiber Optic Cable	Multimode: 62.5 / 125, 50/125, 85/125, 100/140 micron Single Mode: 9/125 micron (ITU-T 625)
Management ethernet port	10/100/1000Base-T - RJ45 Auto- MDI/MDIX
Management console port	RS232 Serial RJ45 - Cisco pinout for use with standard CAT5 "rolled cable" (crossover) 9600 to 115k bps 7/8 bits Odd,even, no parity 1/2 stop bits Hardware/software flow control DCD/DSR monitoring
	Packet Transmission Characteristics
Bit Error Rate (BER)	<10 -12
	Switches: On-Board (If Auto/Switch strap is set to Switch)
Auto-	Enabled (Default) - The media converter uses 802.3u Auto-negotiation on the 100Base-TX interface. It is
Negotiation (802.3u)	set to advertise full duplex. Disabled - The media converter sets the 100Base-TX port to full duplex.
Pause	Pause should be enabled when all devices connected to the media converter support pause. Auto- Negotiation must be Enabled to use this feature.
	Enabled (Default) - The Media converter will advertise Pause capability during Auto-Negotiation on the 100Base-TX interface.
	<i>Disabled</i> - The Media converter will advertise that it does not have Pause capability during Auto-Negotiation on the 100Base-TX interface.
Link Pass Through	<i>Enabled (Default)</i> - When the state of the receiver is changed on the 100Base-TX interface it is reflected on the 100Base-FX fiber transmitter. When the state of the receiver on the 100Base-FX interface is changed it is reflected on the 100Base-TX transmitter.

Universal	Power Adapter 100-240v AC, regulated DC adapter included
Power Connector	5.5mm x 9.5mm x 2.1mm barrel socket
Power Consumption	3.98watts
Current	0.33amps at12vdc
Input Supply Voltage	(12 vDC Nominal)
	Power
Configuration Mode (Strap)	Auto (default) enable management module to overwrite hardware switch settings Switch - Use onboard DIP switches
	<i>Disabled</i> - If the partner device on the other end of the cable does not have the Auto-MDIX feature a specific cable either a straight-through or crossover will be required to ensure that the media convertor's transmitter and the partner devices transmitter are connected to the others receiver. The Media Convertor's 100Base-TX port is configured as MDI with this switch setting.
	<i>Enabled (Default)</i> - Either a straight-through or crossover type cable can be used to connect the media converter the device on the other end of the cable.
Auto-MDIX (Strap)	If Auto-Negotiation (802.3u) is enabled, the media converter uses the HP Auto-MDIX method for the 100Base-TX interface. If Auto-Negotiation (802.3u) is disabled the Media converter will use the RX Energy method on the 100Base-TX interface to set the port MDI or MDIX whichever is appropriate.
	<i>Enabled</i> - The 100Base-X receiver is looped to the 100Base-X transmitter. The 100Base-TX transmitter is taken of the interface.
Remote Loopback	The media converter can perform a loopback on the 100Base-X fiber interface. <i>Disabled (Default - Up)</i>
	<i>Disabled</i> - Far-End Fault Indications are not transmitted regardless of the condition of the receive signal on the 100Base-FX fiber connection.
Far-End Fault (FEF)	<i>Enabled (Default)</i> - The media converter transmits the Far-End Fault Indication over the 100Base-FX fiber connection whenever a receive failure is detected on the 100Base-FX fiber connection. The media converter continuously monitors the100Base-X fiber connection and clears the Far-End Fault Indication condition when a valid signal is received.
	<i>Disabled</i> - The 100Base-TX and the 100Base-FX fiber interface operate independently. Far-End Fault indication or the 100Base-FX fiber interface has no effect on the 100Base-TX interface.
	the Far-End Fault Indication is cleared the transmitter is turned back on.

11/14/2016

Adapter

Environmental Specifications

Operating Temperature	0 C to 50 C (32 F to 122 F)								
Storage Temperature	minimum range of -25 C to 70 C (-13 F to 158 F)								
Operating Humidity	5% to 90% non-condensing								
Storage Humidity	5% to 95% non-condensing								
Operating Altitude	Up to 3,048 meters (10,000 feet)								
Heat Output (BTU/HR)	13.6								
MTBF (Hours)**	245,769 without power adaptor 168,532 with power adaptor:								
Chassis	Metal with an IP20 ingress protection rating								
	Mounting								
Din Rail Kit	Optional								
Rack Mount Kit	Optional								
	Product Weight and Dimensions								
Weight	0.722 kg								
Dimensions	175 x 145 x 23 mm								
	Packaging								
Shipping Weight	1.2 kg								
Shipping Dimensions	300 x 200 x 70 mm								
	Regulatory Approvals								
Emissions	FCC Part 15 Class B*, EN55022 Class B*								
	CISPR 22 Class B*								

	EN61000-3-2
Immunity	EN55024
Electrical Safety	UL 60950-1
Galety	EN60950
	CE
Laser Safety	EN 60825-1:2007
	Fiber optic transmitters on this device meet Class 1 Laser safety requirements per IEC-60825 FDA/CDRF standards and comply with 21CFR1040.10 and 21CFR1040.11.
Environmental	Reach, RoHS and WEEE Compliant
Other	ECCN: 5A991
	HTSUS Number: 8517.62.0050
	Perle Limited Lifetime Warranty

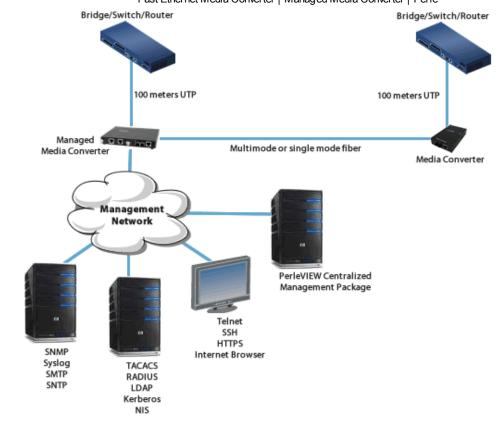
* When used with a Class B rated AC power adapter.

**Calculation model based on MIL-HDBK-217-FN2 @ 30 °C

Managed Ethernet to Fiber Links

Manage your copper to fiber link with a Managed Standalone Media Converter. Ideal for use in managed networks with low density fiber applications. A Managed Standalone Media Converter is connected across a fiber link to a remote media converter. The copper and fiber link on the managed standalone unit can provide vital information and status to network management tools such as SNMP.

Fast Ethernet Media Converter | Managed Media Converter | Perle



Fast Ethernet UTP Switch to UTP Switch

Extend the network distance between two twisted pair switches


Two Fast Ethernet Media Converters can extend the distance between UTP Switches across a fiber link up to 120km in length.



Fast Ethernet UTP Switch to Fiber Switch

Interconnect a UTP Switch with a Fiber Switch

A media converter can interconnect a UTP copper based Switch port to a remote switch that has integrated fiber.



Direct Connect - Long Distance

Direct Connection between two remote devices

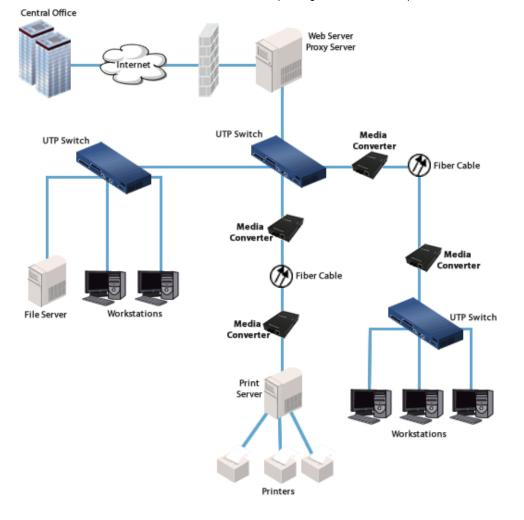
With a pair of Fast Ethernet Media Converters two devices, such as file servers, can be connected up to 120Km away across a fiber link.



Enterprise Infrastructure

Enterprise Infrastructure using Fiber Optics


Create a fiber infrastructure for your enterprise network without any wholesale replacement of existing copper-based equipment.



Single Mode / Single Fiber

Connect copper ports over a single fiber strand (also referred to as "Bi-Directional" BiDi)

When Single Strand fiber is used, a pair of Single Fiber Media Converters is needed for the copper to fiber conversion. Perle Single Fiber Media Converters are also referred to as "Up/Down" models. For example the SMI-100-S1SC20U ("Up") and SMI-100-S1SC20D ("Down"), shown below, must be used in pairs. An "Up" must be matched with a "Down" peer to deal with transmit and receive frequencies separately.



SMI-100-S1SC20USMI-100-S1SC20D

The majority of installations for single mode fiber media converters are of the "dual connector" or "dual fiber" type where one fiber connection is used for transmit, the other for receive. These are physically "crossed" to match up the Transmit/Receive links.

However, to reduce costs, or where there are limits on available fiber, WDM technology may be utilized. WDM uses separate transmit and receive frequencies to communicate on a single fiber strand. WDM technology relies on the fact that optical fibers can carry many wavelengths of light simultaneously without interaction between each wavelength. Thus, a single fiber can carry many separate wavelength signals or channels simultaneously.

So remember, if Single Strand fiber is used, you will need an "Up" Media Converter on one side and a "Down" Media Converter on the

11/14/2016

other for copper to fiber conversion.

Perle offers a wide variety of Single Fiber ("Up/Down") Media Converters to connect 10BaseT, Fast Ethernet and Gigabit to single fiber. Whether you need Managed or Unmanaged, Standalone or Modular Chassis Based, 20km or 120km, Perle has the right model to meet your fiber conversion requirement.

Select a Model to obtain a Part Number - Managed Stand-alone Media Converters - Fast Ethernet to Fiber

						smit 3m)		eive 3m)	Power			
Model	Connector	Туре	Min	Max	Min	Max	Budget (dBm)	Wavelength (nm)	Fiber Type	Operating Distance		
SMI-100- M2ST2	Dual ST	100Base- FX	-20.0	-12.0	-31.0	-14.0	11.0*	1310	MMF	2 km (1.2 mi)		
SMI-100- M2SC2	Dual SC	100Base- FX	-20.0	-12.0	-31.0	-14.0	11.0*	1310	MMF	2 km (1.2 mi)		
SMI-100- M2LC2	Dual LC	100Base- FX	-20.0	-12.0	-30.0	-14.0	10.0*	1310	MMF	2 km (1.2 mi)		
SMI-100- S2ST20	Dual ST	100Base- LX	-18.0	-7.0	-32.0	-3.0	14.0	1310	SMF	20 km (12.4 mi)		
SMI-100- S2SC20	Dual SC	100Base- LX	-18.0	-7.0	-32.0	-3.0	14.0	1310	SMF	20 km (12.4 mi)		
SMI-100- S2LC20	Dual LC	100Base- LX	-15.0	0.0	-34.0	-5.0	19.0	1310	SMF	20 km (12.4 mi)		
SMI-100- S2ST40	Dual ST	100Base- EX	-5.0	0.0	-34.0	-3.0	29.0	1310	SMF	40 km (25 mi)		
SMI-100- S2SC40	Dual SC	100Base- EX	-5.0	0.0	-34.0	-3.0	29.0	1310	SMF	40 km (25 mi)		
SMI-100- S2LC40	Dual LC	100Base- EX	-5.0	0.0	-34.0	-3.0	29.0	1310	SMF	40 km (25 mi)		
SMI-100- S2ST80	Dual ST	100Base- ZX	-5.0	0.0	-34.0	-3.0	29.0	1550	SMF	80 km (50 mi)		
SMI-100- S2SC80	Dual SC	100Base- ZX	-5.0	0.0	-34.0	-3.0	29.0	1550	SMF	80 km (50 mi)		
SMI-100- S2LC80	Dual LC	100Base- ZX	-5.0	0.0	-34.0	-3.0	29.0	1550	SMF	80 km (50 mi)		
SMI-100- S2ST120	Dual ST	100Base- ZX	0.0	5.0	-35.0	-3.0	35.0	1550	SMF	120 km (75 mi)		

11/14/2016		Fast Ethernet Media Converter Managed Media Converter Perle								
SMI-100- S2SC120	Dual SC	100Base- ZX	0.0	5.0	-35.0	-3.0	35.0	1550	SMF	120 km (75 mi)
SMI-100- S2LC120	Dual LC	100Base- ZX	0.0	5.0	-34.0	-3.0	34.0	1550	SMF	120 km (75 mi)

Single Fiber Models (Recommended use in pairs)

	Connector	Туре	Transmit (dBm)		Receive (dBm)		Power		Fiber	Onersting
Model			Min	Max	Min	Max	Budget (dBm)	Wavelength (nm)	Fiber Type	Operating Distance
SMI-100- M1ST2U	Single ST	100Base- BX-U	-15.0	0.0	-28.0	-8.0	13.0	1310 / 1550	MMF	2 km (1.2 mi)
SMI-100- M1ST2D	Single ST	100Base- BX-D	-15.0	0.0	-28.0	-8.0	13.0	1550 / 1310	MMF	2 km (1.2 mi)
SMI-100- M1SC2U	Single SC	100Base- BX-U	-15.0	0.0	-28.0	-8.0	13.0	1310 / 1550	MMF	2 km (1.2 mi)
SMI-100- M1SC2D	Single SC	100Base- BX-D	-15.0	0.0	-28.0	-8.0	13.0	1550 / 1310	MMF	2 km (1.2 mi)
SMI-100- S1ST20U	Single ST	100Base- BX-U	-14.0	-8.0	-32.0	-3.0	18.0	1310 / 1550	SMF	20 km (12.4 mi)
SMI-100- S1ST20D	Single ST	100Base- BX-D	-14.0	-8.0	-32.0	-3.0	18.0	1550 / 1310	SMF	20 km (12.4 mi)
SMI-100- S1SC20U	Single SC	100Base- BX-U	-14.0	-8.0	-32.0	-3.0	18.0	1310 / 1550	SMF	20 km (12.4 mi)
SMI-100- S1SC20D	Single SC	100Base- BX-D	-14.0	-8.0	-32.0	-3.0	18.0	1550 / 1310	SMF	20 km (12.4 mi)
SMI-100- S1SC40U	Single SC	100Base- BX-U	-8.0	-3.0	-33.0	-3.0	25.0	1310 / 1550	SMF	40 km (25 mi)
SMI-100- S1SC40D	Single SC	100Base- BX-D	-8.0	-3.0	-33.0	-3.0	25.0	1550 / 1310	SMF	40 km (25 mi)

The minimum fiber cable distance for all converters listed is 2 meters.

*Based on use with 62.5/125 micron multimode fiber.

Media Converter Accessories

4 DIN Rail Mount Bkt

DIN Rail Mounting Kit