# IDS-5042/5042+

### Industrial 4-port secure serial to Ethernet device server with 4xRS-232/422/485 and 2x10/100Base-T(X)

#### **Features**

- Operating Modes: Virtual Com, Serial Tunnel, TCP Server, TCP Client, UDP
- Redundant multiple host devices : 5 host devices : Virtual COM, TCP Server, TCP Client mode 4 IP ranges: UDP
- NAT Pass-Through: the user can manage IDS-5042/5042+ through NAT
- Security: SSL data encryption; secured management by HTTPS and SSH IP Access: IP White List
- Internet Communication : PPPoE authentication
- Update DNS Hostname : DDNS
- Dual redundant Ethernet port support redundant mode (Recovery time < 10ms)
- Ethernet switch mode enable Daisy Chain
- Event Warning by Syslog, Email, SNMP trap, Relay and Beeper
- Configurable by Web-based and Windows utility (DS-Tool)
- Various Windows O.S. supported: Windows NT/2000/ XP/2003/ VISTA(32/64bit)/Windows7(32/64bit)
- 1KV isolation for PoE P.D. port of IDS-5042+

















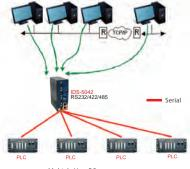
### Introduction

IDS-5042 series is an innovative secure 4-port RS-232/422/485 to 2 ports LAN secure device server featuring the standard features of device server, such like TCP/IP interface and versatile operation modes: Virtual Com, Serial Tunnel, TCP Server, TCP Client, UDP. In addition, the Windows utility, DS-Tool, could configure multiple devices and set up the mappings of Virtual Com. The features of NAT Router Pass-Through, DDNS, and PPPoE make it more convenient for administrators to configure ORing's device servers through NAT router from different IP domains or Internet via modem remotely. On the other hand, IDS-5042 series can simultaneously transfer data up to 5 redundant host PCs to aovid Ethernet connection breakdown or any host PC fails. Further, IDS-5042 series features HTTPS, SSH, and SSL encryption to assure the security of critical data transmission.

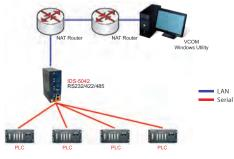
IDS-5042 series supports RS-232/422/485 and provides dual redundant power inputs 12~48 VDC on terminal block to guarantee a non-stop operation. Further, IDS-5042+ features PoE P.D. (Power Device) function with 1ky isolation on the PoE port. With wide operating temperature,  $-10\sim70^{\circ}$ C, and rugged IP-30 housing design, IDS-5042 series could operate in the harsh industrial environment. Therefore, IDS-5042 series is the best solution to the high demand of secure serial to Ethernet critical data communication.

#### **Practical Operation**

In practical operation of serial device servers, Windows utility (DS-Tool) is supported. This utility is very helpful for you to manage and monitor all of industrial device servers in the industrial network.



Multiple Host PCs



NAT Router Pass-Through



Daisy Chain Switch Mode



SSL Data Encryption



PPPoE and DDNS

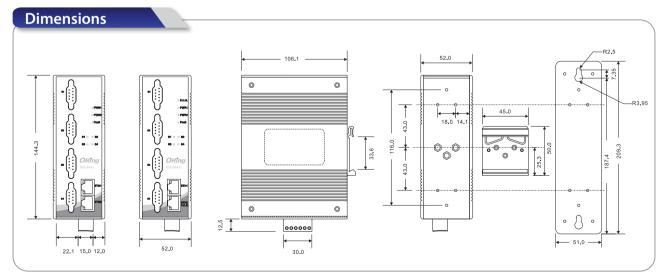


TCP Server/Client Mode



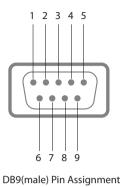


Monitoring and Configuration interface



Unit=mm

## Pin Assignment



Pin #	RS-232	RS-422	RS-485 ( 4 wire )	RS-485 ( 2 wire )
1	DCD	RXD -	RXD -	-
2	RXD	RXD+	RXD+	-
3	TXD	TXD +	TXD+	DATA +
4	DTR	TXD -	TXD -	DATA -
5	GND	GND	GND	GND
6	DSR	-	-	-
7	RTS	-	-	-
8	CTS	-	-	-
9	RI	-	-	-
RS-232 mode act as DTE				

# Specifications

ORing Device Server Model	IDS-5042	IDS-5042+	
Physical Ports			
10/100Base-T(X) Ports in RJ45 Auto MDI/MDIX	2		
PoE Feature	-	PoE P.D. Present at ETH2 Power Device (IEEE 802.3af): IEEE 802.3af compliant input interface Power consumption: 8Watts max. Over load and short circuit protection Isolation Voltage: 1000 VDC min. Isolation Resistance: 10 <sup>8</sup> ohms min	
Serial Ports	Serial Ports		
Connector	DB9(male) x 4		
Operation Mode	RS-232 / RS-422 / 4(2)-Wire RS-485. Which can be configu	red by DS-Tool	
Serial Baud Rate	110 bps to 460.8 Kbps		
Data Bits	5, 6, 7, 8		
Parity	odd, even, none, mark, space		
Stop Bits	1, 1.5, 2		
RS-232	TxD, RxD, RTS, CTS, DTR, DSR, DCD, RI, GND		
422 Tx+,Tx-, Rx+, Rx-,GND			
RS-485 (4-wire)	Tx+,Tx-, Rx+, Rx-,GND		
RS-485 (2-wire)	Data+, Data-,GND		
Flow Control	XON/XOFF, RTS/CTS, DTR/DSR		
Network Features			
Network Protocols	ICMP, IP, TCP, UDP, DHCP, BOOTP, SSH, DNS, SNMP V1/V2c, HT	TPS, SMTP, SSL, PPPoE, DDNS	
LED Indicators			
Power Indicator	PWR 1(2)(PoE) / Ready : Red On : Power is on and booting up. Red Blinking : Indicates an IP conflict, or DHCP or BOOTP s Green On : Power is on and functioning Normally. Green Blinking : Located by Administrator.	erver did not respond properly.	
10/100Base-T(X) RJ45 Port Indicator	Green for port Link/Act at 100Mbps. Amber for port Link/Ac	ct at 10Mbps.	
Serial TX / RX LEDs	Red : Serial port is receiving data Green : Serial port is transmitting data		
Fault Indicator	Red: Indicate unexpected events occurred		

Fault Contact			
Relay	Relay output to carry capacity of 1A at 24VDC		
Power			
Redundant Input Power	Dual 12~48VDC on 6-pin terminal block  Triple DC inputs, 48VDC from PoE and Dual 12~48VDC on 6-pin terminal block		
Power Consumption (Typ.)	5.5 Watts 5.5 Watts		
Overload Current Protection	Present		
Reverse Polarity Protection	Present		
Physical Characteristics			
Enclosure	IP-30		
Dimensions (W x D x H)	52(W) x 106.1(D) x 144.3(H) mm (2.05x4.18x5.68 inch.)		
Weight (g)	678 g	682 g	
Environmental			
Storage Temperature	-40 to 85°C (-40 to 185°F)		
Operating Temperature	-10 to 70°C (14 to 158°F)		
Operating Humidity	5% to 95% Non-condensing		
Regulatory Approvals			
EMI	FCC Part 15, CISPR (EN55022) class A		
EMS	EN61000-4-2 (ESD), EN61000-4-3 (RS), EN61000-4-4 (EFT), EN61000-4-5 (Surge), EN61000-4-6 (CS), EN61000-4-8, EN61000-4-11		
Shock	IEC60068-2-27		
Free Fall	IEC60068-2-32		
Vibration	IEC60068-2-6		
Safety	EN60950-1		
MTBF (Hours) (MIL-HDBK-217F2, GB, GC, 25°C)	569,972		
Warranty	5 years		

### **Ordering Information**

IDS-50 ABC

Code Definition	Serial Port Number	Ethernet Port Number	PoE Identification
Option	- <b>4:</b> 4 ports	- <b>2:</b> 2 ports	-"+": PoE P.D. present at ETH2

	Model Name	Description	
Available Model	IDS-5042	Industrial 4-port secure serial to Ethernet device server with 4xRS-232/422/485 and 2x10/100Base-T(X)	
	IDS-5042+	Industrial 4-port secure serial to Ethernet device server with 4xRS-232/422/485 and 2x10/100Base-T(X), 1-port PoE P.D.	
Packing List • IDS_5042 / 5042+		Optional Accessories (Can be purchased separately)  • DR_45 series 45W DIN_Rail power supply	

- IDS-5042 / 5042DIN-Rail Kit

- Wall-mount KitORing Tool CDQuick Installation Guide

- DR-45 series, 45W DIN-Rail power supply
  DR-75 series, 75W DIN-Rail power supply
  DR-120 series, 120W DIN-Rail power supply